



## [CiRA-jk-0081] Morphology of iPSC colonies

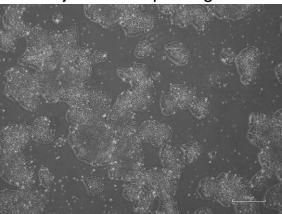
CiRA -jk-0081-A: passage-3




CiRA -jk-0081-C: passage-3




CiRA -jk-0081-E: passage-3



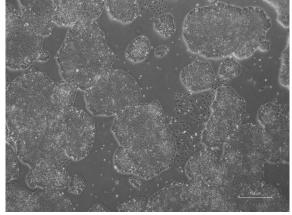
CiRA -jk-0081-B: passage-3



CiRA -jk-0081-D: passage-3



CiRA -jk-0081-F: passage-3



(All images were captured at 4x magnification)



This project was supported by AMED, Japan Agency for Medical Research as a research program of "Construction of comprehensive iPSC library on Japanese healthy donors".

Copyright © 2019 Centre for iPS Cell Research and Application, Kyoto University. All rights reserved